


Pasadena Christian School Stanford 10 Test Results 2019

PCS Students Continue to Thrive!

Standardized testing for grades 3rd thru 8th, is a snapshot in time of a student's overall progress. It is a comparison score to the child's progress matched against the progress of students across the nation. The SAT-10 measures concepts, processes and skills taught throughout the nation.

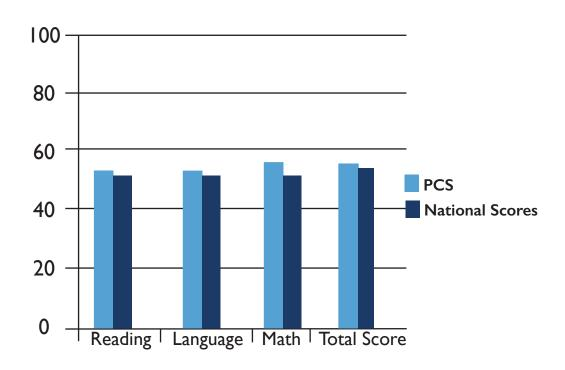
Standardized testing also provides information about the overall performance as a school and helps the school to evaluate the impact of curriculum and instruction. We are delighted to see that our students have scored above the national median in every grade. This means that as a group, the average PCS student scores above grade level. This represents the hard work of our students, and the dedication of our teachers and parents. Together, PCS provides a growth-minded environment in which to learn.




Pasadena Christian School 3rd Grade Stanford 10 Test Results 2019

NP: National Percentile

SUBTEST NAME	# OF STUDENTS	PCS NP OF MEAN NCE SCORE	NATIONAL MEAN NCE	GRADE EQULVALENT
Reading	23	54	52	4.0
Language	23	54	52	4.5
Mathematics	23	55	52	4.2



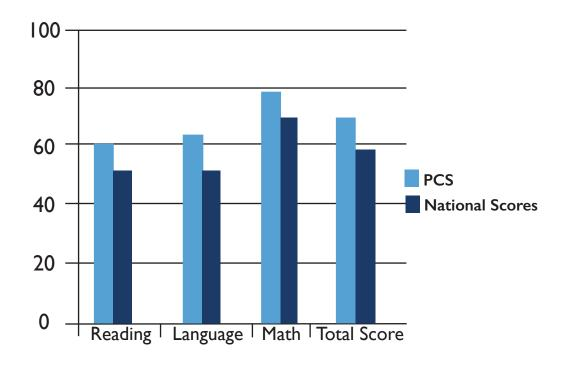



Pasadena Christian School

4th Grade Stanford 10 Test Results 2019

NP: National Percentile

SUBTEST NAME	# OF STUDENTS	PCS NP OF MEAN NCE SCORE	NATIONAL MEAN NCE	GRADE EQULVALENT
Reading	31	60	55	5.7
Language	33	63	57	5.4
Mathematics	33	79	67	7.4

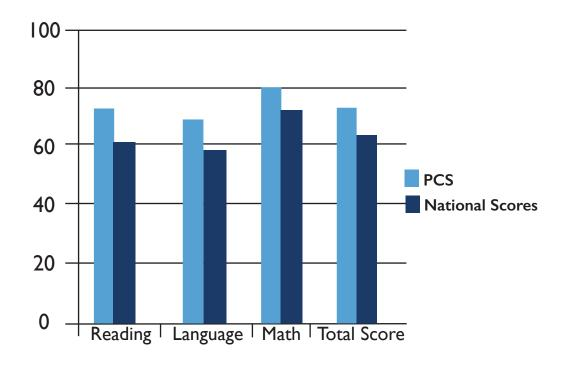





Pasadena Christian School 5th Grade Stanford 10 Test Results 2019

NP: National Percentile

SUBTEST NAME	# OF STUDENTS	PCS NP OF MEAN NCE SCORE	NATIONAL MEAN NCE	GRADE EQULVALENT
Reading	45	72	62	7.8
Language	45	67	59	7.3
Mathematics	45	80	67	9.2



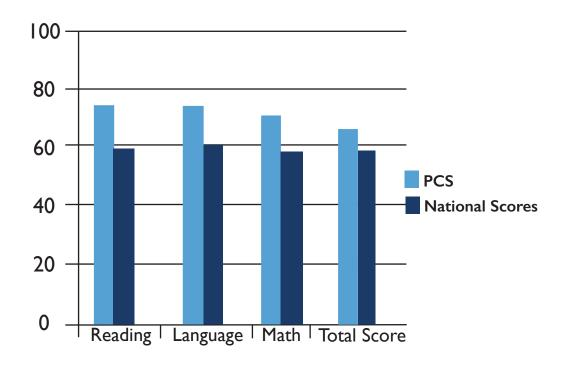



Pasadena Christian School 6th Grade Stanford 10

6th Grade Stanford 10 Test Results 2019

NP: National Percentile

SUBTEST NAME	# OF STUDENTS	PCS NP OF MEAN NCE SCORE	NATIONAL MEAN NCE	GRADE EQULVALENT
Reading	38	67	59	9.3
Language	38	71	61	9.5
Mathematics	38	68	59	9.9

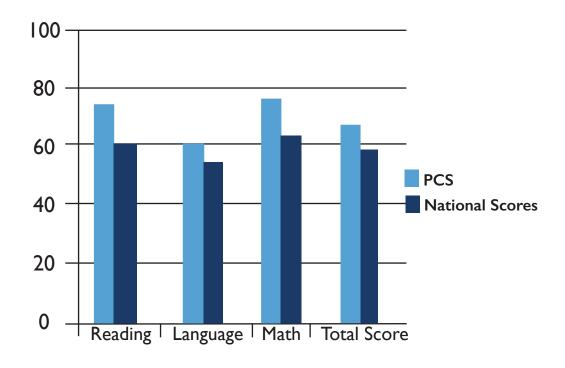





Pasadena Christian School 7th Grade Stanford 10 Test Results 2019

NP: National Percentile

SUBTEST NAME	# OF STUDENTS	PCS NP OF MEAN NCE SCORE	NATIONAL MEAN NCE	GRADE EQULVALENT
Reading	39	71	61	10.7
Language	39	61	56	10.0
Mathematics	39	72	62	12.4





Pasadena Christian School 8th Grade Stanford 10 Test Results 2019

NP: National Percentile

SUBTEST NAME	# OF STUDENTS	PCS NP OF MEAN NCE SCORE	NATIONAL MEAN NCE	GRADE EQULVALENT
Reading	44	74	69	11.9
Language	44	69	60	12.0
Mathematics	44	88	74	11.6

